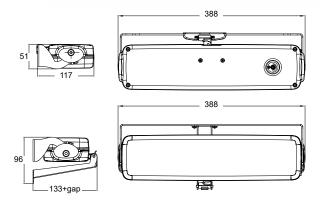


DESCRIPTION FOR TECHNICAL SPECIFICATIONS

Electric C40 actuator with double link articulated chain, enclosed in a special casing, with different mounting accessories for top and bottom hung windows. Operation at 230V 50Hz or, as an alternative, at 24V DC. Maximum applicable load 400N. Fast hooking and unhooking system of the chain to the window. Max. stroke 500mm, end of stroke adjustable at 100, 150, 200, 205, 300, 350, 400 mm by an external knob located on both sides of the actuator. Electronic device with acoustic warning to signal erroneous installation to the user. Electronic traction control speed reduction, during the last 100mm of closing action. High protection IP 55 rated. Upon request, a preset "S" version for the synchronous operation of more actuators on the same window is available. CE marked device.





Easy stroke adjustment (7 positions from 100 to 500mm)



Electronic traction control speed reduction to avoid chain adjustments in closing and avoid any possible installation mistake

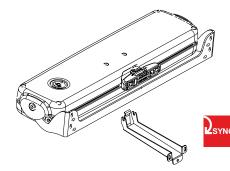


High protection IP 55 rated

TECHNICAL CHARACTERISTICS	C40 230V		C40 24V
Power supply voltage	230V ~ 50Hz		24V DC
Maximum applicable load in thrust		400 N	
Maximum applicable load in traction		400 N	
Strokes	100 - 150 - 200 -	250 - 300 - 400 - 500 mm	ı
Absorbed current	0,24 A		1,1 A
Idle translation speed	18,5 mm\s		10,5 mm\s
Duration of the idle stroke	27 s		48 s
Double insulated	YES		-
Service Type	S2 of 5 min		S2 of 8 min
Operating temperature		-5°C +50°C	
Protection Class		IP 55	
Adjustment of the window frame hooking system		not necessary	
Parallel connection option		YES	
Synchronous operation of more actuators on the same wind	low	with S version	
Chain position control		YES	
Stroke end	Electronic in opening,	by amperometric absorption	on in closing
Electronic device with acoustic warning to signal erroneous	installation (buzzer)	YES	
Dimensions		387,6x95x50 mm	
Weight**		1,9 kg	

^{**} The weight indicated may vary according to the chosen accessories

CODE PRODUCT DESCRIPTION



C40 standard 1 push point

3A29901	C40 chain actuator 230V - black
3A29903	C40 chain actuator 230V - grey
3A29902	C40 chain actuator 230V - white
3A29951	C40 chain actuator 24V - black
	C40 chain actuator 24V - black C40 chain actuator 24V - grey

C40 synchronised for more push points on the same window frame (Frame width > about 1,80m)

3A22#000005566 C40S Chain actuator 230V black C40S Chain actuator 230V grey C40S Chain actuator 230V white 3A22#000005568 C40S Chain actuator 230V white 3A22#000005570 C40S Chain actuator 24V black C40S Chain actuator 24V grey 3A22#000005571 C40S Chain actuator 24V white

Description of the standard pattern for 1 push point

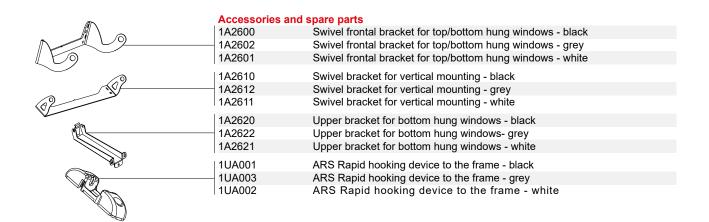
3A29901 C40 chain actuator C40 230V (spare parts included)- black

Swivel frontal bracket for top/bottom hung windows - black

Upper bracket for bottom hung windows - black ARS Rapid hooking device to the frame - black

Description of the standard pattern for 2 push points

3A22#000005566 C40S chain actuator 230V black 5mt cable 3A22#000005566 C40S chain actuator 230V black 5mt cable





Top-hung windows



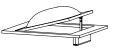
Bottom-hung windows



Bottom-hung windows



Skylights, roof windows



Cupolas